HONDA PIONEER

Plow Mount

PART # 105495

Hardware Kit: HK-151

Kit Components:

Qty. Part Description

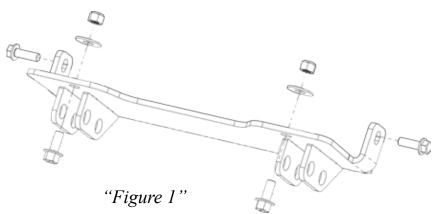
1..... Plow Mount Plate

2...... 7/16"-14 X 1" Flange Bolt

2...... 7/16"-14 Nylock Nut


2...... 7/16" USS Flat Washer

2...... M10-1.25 x 30mm Flange Bolt



INSTALLATION INSTRUCTIONS:

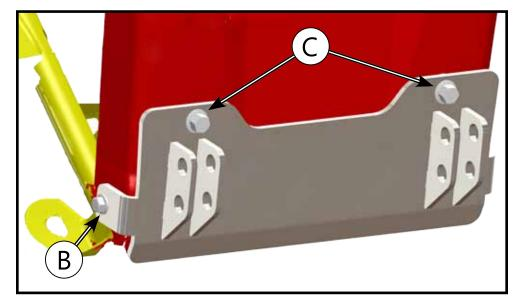
- 1. Remove bolts (A) on both sides of the front bumper as shown in Figure 2.
- 2. Loosely install mount plate using the two M10 bolts (B) supplied with the hardware kit as shown in Figure 3. Using the mount plate as a template mark the two upper 7/16" holes (C).
- 3. Remove the mount and drill the holes using a 1/2" bit.
- 4. Install the mount plate using the M10 (B) and 7/16" (C) hardware provided in the hardware kit. See Figure 1&3.
- 5. Tighten down all bolts.
- 6. See UTV Plow Tube System instruction manual for tube attachment.



"Figure 2" Front of UTV







"Figure 3" Mount Plate Install